## UTCDTA143E

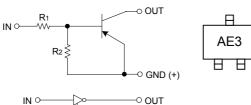
# PNP DIGITAL TRANSISTOR (BUILT-IN RESISTORS)

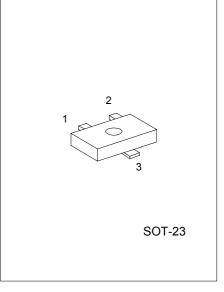
#### **FEATURES**

- \*Built-in bias resistors enable the configuration of an inverter circuit without connecting external input resistors (see the equivalent circuit).
- \*The bias resistors consist of thin-film resistors with complete isolation to allow positive biasing of the input They also have the advantage of almost completely eliminating parasitic effects.
- \*Only the on / off conditions need to be set for operation, making device design easy.









1: GND 2: IN 3: OUT

#### ABSOLUTE MAXIMUM RATINGS (Ta=25°C)

₩ GND (+)

PARAMETER	SYMBOL	RATINGS	UNIT				
Supply Voltage	Vcc	-50	V				
Input Voltage	Vin	-30~+10	V				
Output Current	lo	-100	mA				
	IC(max)	-100					
Power Dissipation	PD	200	mW				
Junction Temperature	Tj	150	°C				
Storage Temperature	Tstg	-55 ~ +150	°C				

### ELECTRICAL CHARACTERISTICS (Ta=25°C,unless otherwise specified)

ELECTRICAL CHARACTERISTICS		(Ta=25°C,unless otherwise specified	)			
PARAMETER	SYMBOL	TEST CONDITIONS	MIN	TYP	MAX	UNIT
Input Voltage	VI(off)	Vcc= -5V,Io=-100 μ A			-0.5	V
	VI(ON)	Vo= -0.3V,lo= -20mA	-3			
Output Voltage	Vo(on)	Io/I <sub>I</sub> = -10mA / -0.5 mA		-0.1	-0.3	V
Input Current	lı	VI= -5V			-1.8	mA
Output Current	I <sub>O</sub> (off)	Vcc= -50V , Vi=0V			-0.5	$\mu A$
DC Current Gain	Gı	Vo= -5V,I <sub>O</sub> = -10mA	20			
Input Resistance	R1		3.29	4.7	6.11	$\mathbf{k} \Omega$
Resistance Ratio	R2/R1		0.8	1	1.2	
Transition Frequency	fr	VCE= -10 V, IE= 5mA, f=100MHz *		250		MHz

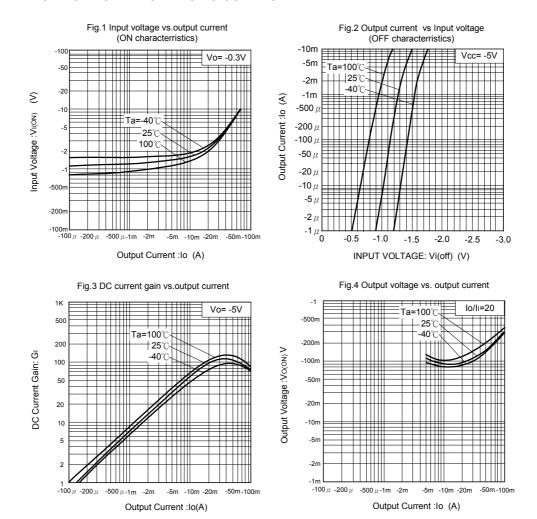
<sup>\*</sup>Transition frequency of the device



UNISONIC TECHNOLOGIES CO. LTD

1

#### **ELECTRICAL CHARACTERISTIC CURVES**



UTC assumes no responsibility for equipment failures that result from using products at values that exceed, even momentarily, rated values (such as maximum ratings, operating condition ranges, or other parameters) listed in products specifications of any and all UTC products described or contained herein. UTC products are not designed for use in life support appliances, devices or systems where malfunction of these products can be reasonably expected to result in personal injury. Reproduction in whole or in part is prohibited without the prior written consent of the copyright owner. The information presented in this document does not form part of any quotation or contract, is believed to be accurate and reliable and may be changed without notice.

UTC

UNISONIC TECHNOLOGIES CO. LTD